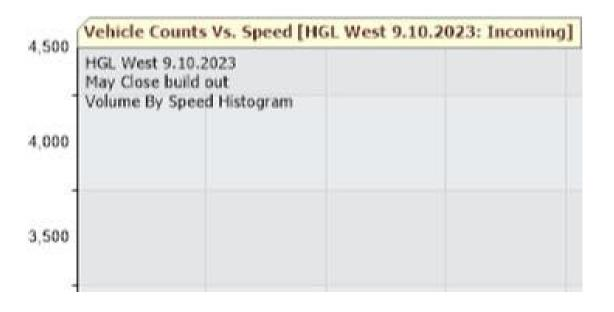
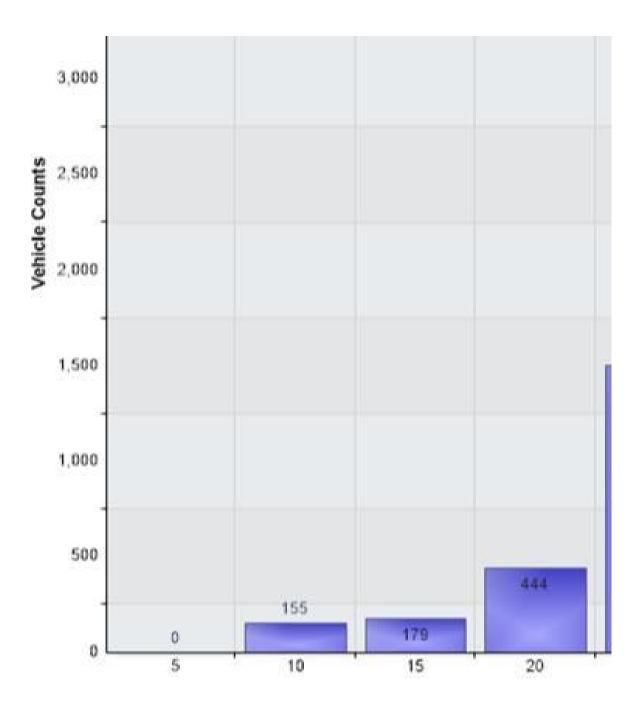
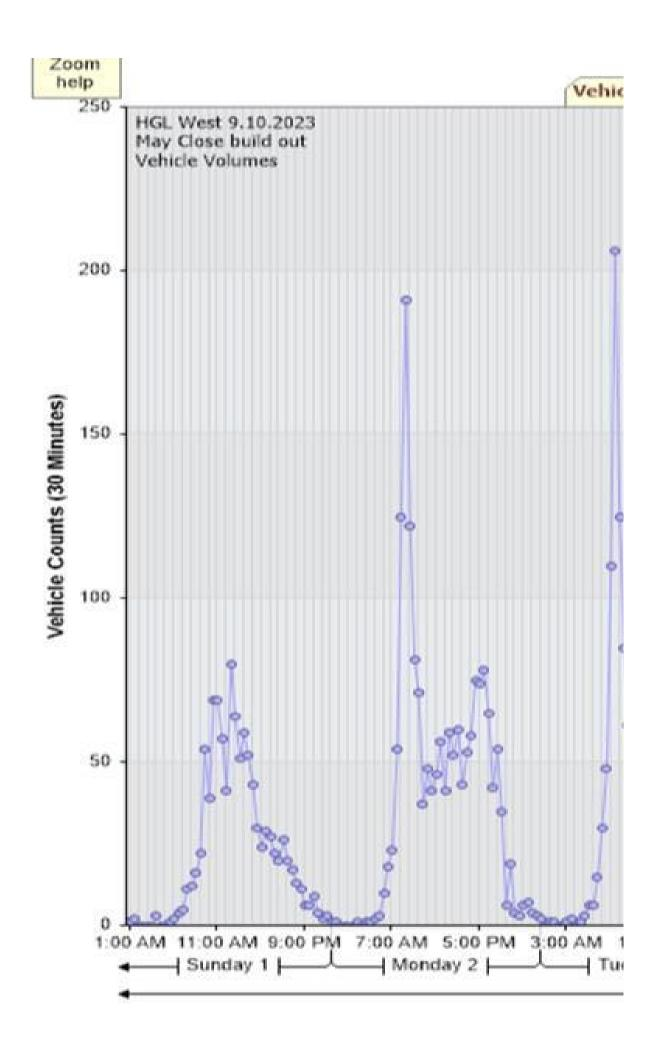
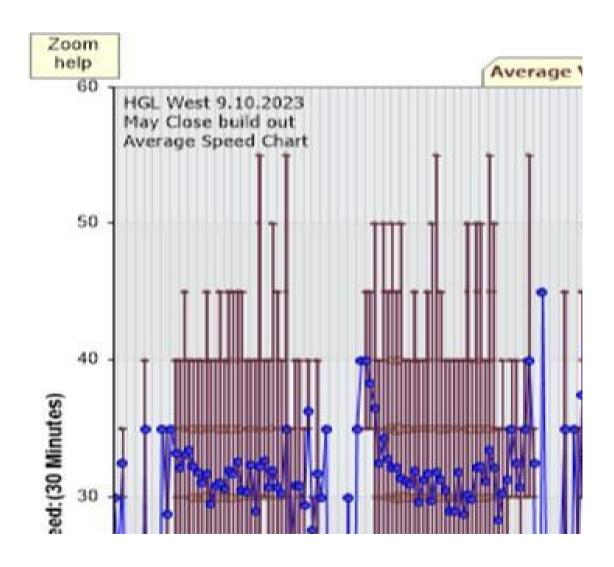
## HGL SID facing West (May Close build out)

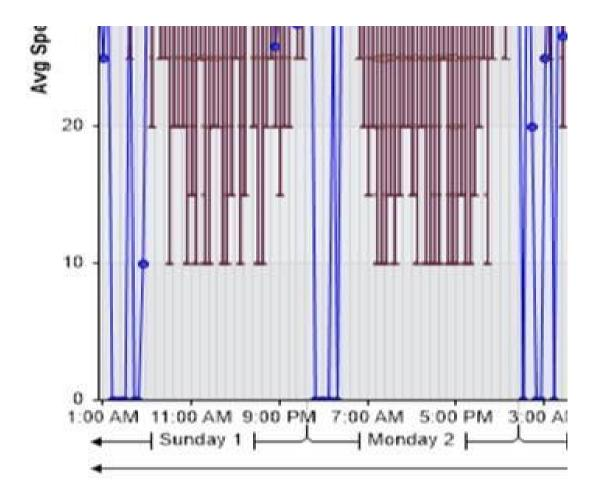
Date	Speed <30	Speed 30 to 35	Speed 35 to 40
Sunday 1 October	594	333	85
Monday 2nd October	991	587	161
Tued=sday 3rd October	968	613	166
Wednesday 4th October	1143	587	136
Thursday 5th October	1283	692	156
Friday 6th October	939	569	135
Saturday 7th October	602	365	115
Totals	6520	3746	954
			%
Speed Summary		Total >35mph	
Cunday 1 Ostabar	1027	100	100/
Sunday 1 October	1027	100	
Monday 2nd October	1776	198	11%
Tued=sday 3rd October	1784	203	11%
Wednesday 4th October	1906	176	9%
Thursday 5th October	2167	192	9%
Friday 6th October	1682	174	10%
Saturday 7th October	1119	152	14%





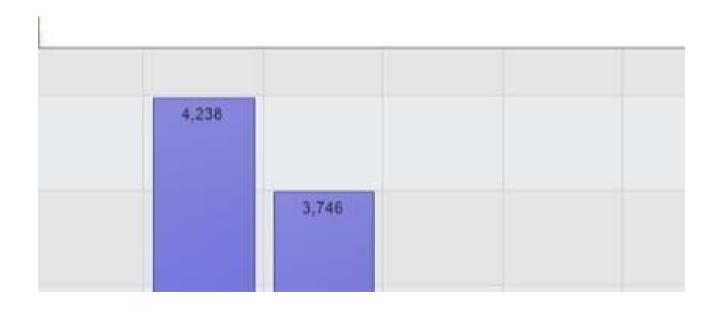


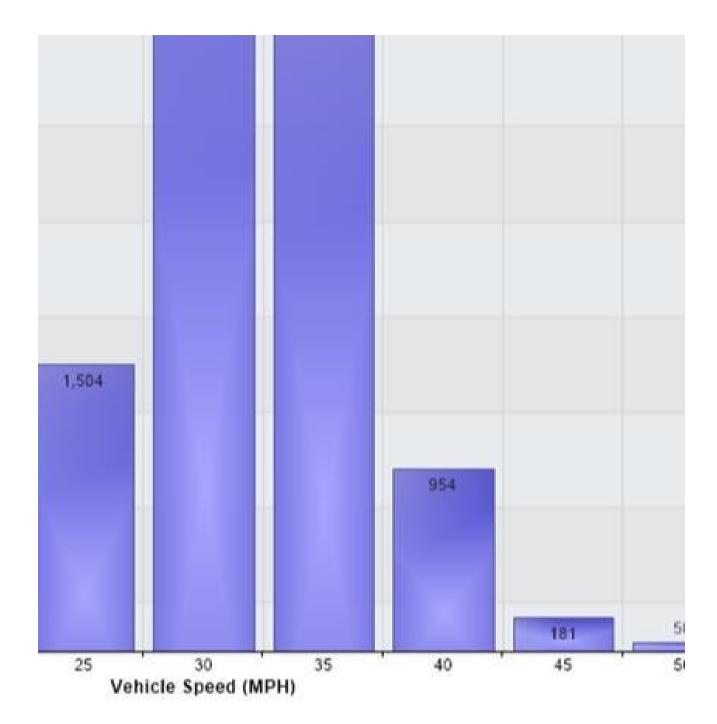




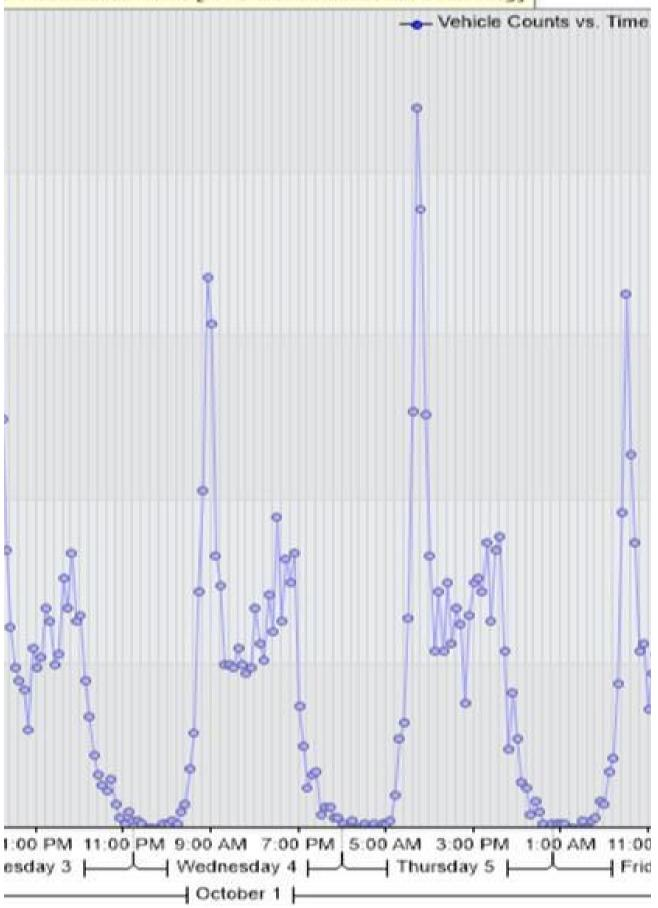
Speed 40 to 45		Speed 45 to 50		Speed 50 to 55		Speed 55 to 60		Speed 60 to 65	
	11		2		2		0		0
	24		10		3		0		0
	29		6		2		0		0
	29		11		0		0		0
	29		6		1		0		0
	32		7		0		0		0
	27		8		2		0		0
1	81		50		10		0		0

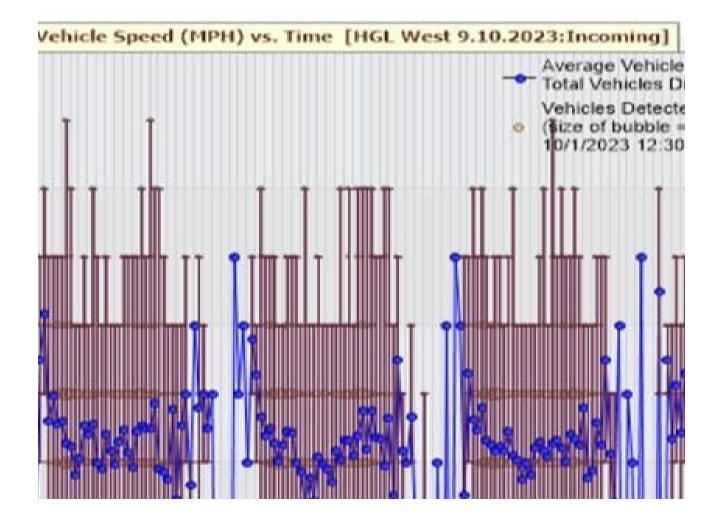
7 day		5 Working day		
Total Count	11461			
Average Daily	1637	1863		
Average Speed	26.9			
85% Percentile	33.8			
Morning Peak 8-8am		326.4		
Afternoon Peak 5-6p	m	153.6		
Weekend Peak 10-11	.am			
Weekend peak 2-3p	m			

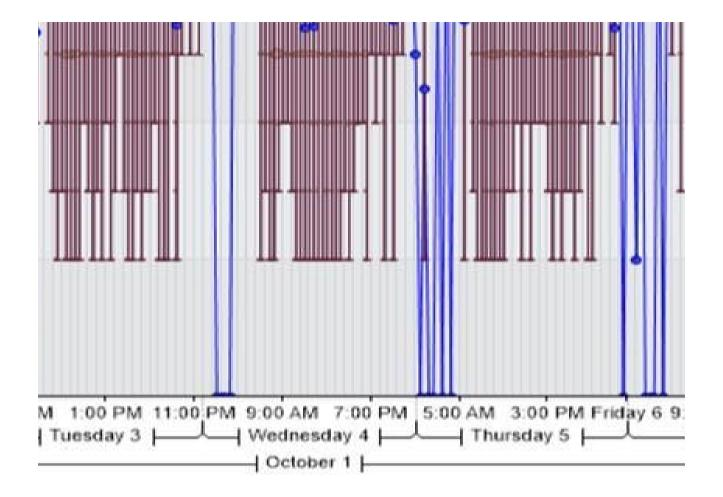




## de Counts vs. Time [HGL West 9.10.2023: Incoming]








Speed 65 to 70	Speed 70 to 75	Speed 75 to 80	Speed 80 to 85		
	0	0	0	0	0
	0	0	0	0	0
	0	0	0	0	0
	0	0	0	0	0
	0	0	0	0	0
	0	0	0	0	0
	0	0	0	0	0
	0	0	0	0	11461

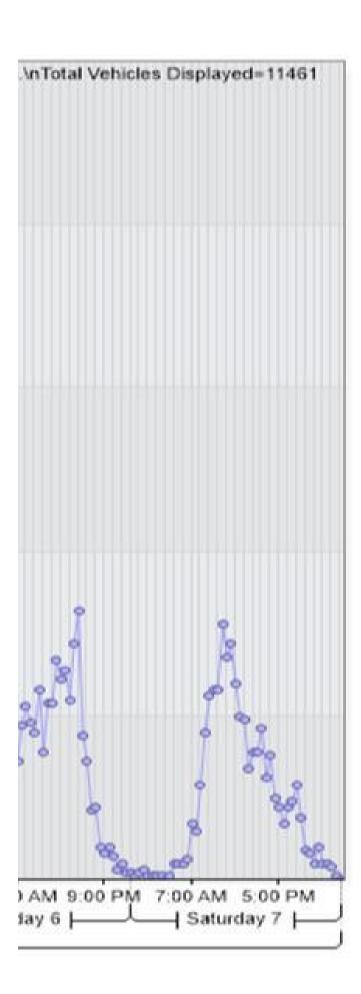
## Weekend

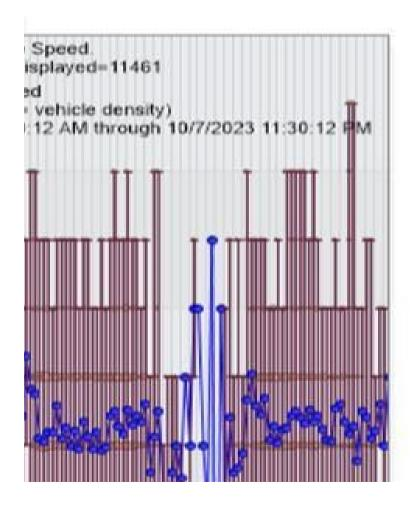
1073

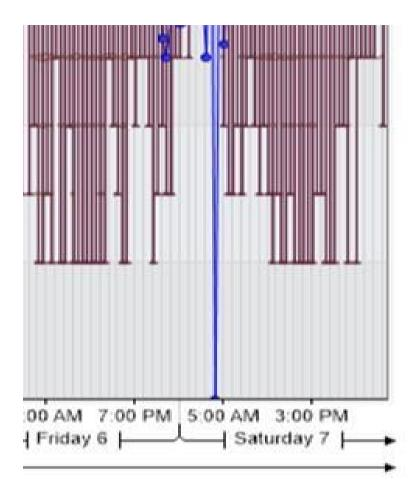
139.5 90.5











## **Total Count**